



Model: KPS1100 | Engine: JSD886TAD | Controller: D300









Standby Ratings [ESP]

Thee Phase Rating, 50HZ, PF 0.8, Noise Level 75 dBA

Voltage	KVa	KW
400/230	1100.00	880.00







Standard Features

4 Stroke, 1500 RPM, water cooled heavy duty diesel engine Protection system on Manuel run

Totection system on wanter full

Flexible oil pipes and oil draining valve

Pre-heater

Lubrication oil and anti-freeze

Batteries and cables

Electrostatic paint coated, steel, welded chassis

Fuel tank housed in the chassis

Industrial type silencer

Electronic battery charger

Electrical wiring diagram

User manual and operating manual

Automatic working time 10 second

Optional Equipment

Engine

Remote Radiator Cooling

Oil heater

Fuel-Water Separator Filter

Alternator

Main line circuit breaker

Anti-Condensation Heater

Over sized alternator

Control System

Remote communication with modem Alarm output relays/ Charge Ammeter Automatic synchronizing

Others Accessories [Optional]

Automatic transfer switch

Remote control and monitoring

Alarm system for fuel level

Trailer

1 Phase - 3 Phase switch plugs

1500/3000 hours maintenance kit

Tool kit for maintenance

Inlet and outlet acoustic baffles

Inlet and outlet motorized louvers

Main Fuel Tank

Supplied with oil and coolant - 30 °C

Stand By
Power

Supplying of emergency electrical power at variable load, in the event of normal utility power failure. This rating is maximum power, no overload capability is available.

Prime Power Supplying of electrical power at variable load for an unlimited number of hours in the event of normal utility power failure. 10% over load capability is available.



Model: KPS1100 | Engine: JSD886TAD | Controller: D300

Diesel Engine Specifications

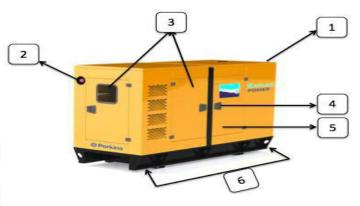
Manufacturer	SDEC
Model	JSD886TAD
No. of Cylinders & Build	12 Cylinder, In Line
Aspiration and Cooling	Naturally Aspirated
Maximum Standby Power	880 Kw
Total Displacement	32.8 L
Bore & Stroke	180x215 mm
Compression Ratio	16:1
Rated Speed [RPM]	1500 rpm
Governor	Electronic
Oil Capacity	113 L
Coolant Capacity	210 L
Start System	24 V D.c.
Fuel Consumption	100% Load
L/H	215

Replaceable cylinder jacket Dry type replaceable oil filter Heat-resistant radiator for 50 °C

Alternator Specifications

Make	KAPLAN POWER
Model	KPS 1100
Short Circuit Current	> 300%
Frequency	50 Hz
Power	1100 kVa
Design	Brushless, 4 Poles
Phase	3P
Voltage	400/230 V
Current	1584 A
Insulation Class	Н
Stator	2 / 3 steps
Rotor	Single Bearing System
Excitation System	Electronic AVR
Stationary Voltage Regulation	1% (+/-)
Connection Type	Star

4 Poles, Self-Excitation, Brushless, Synchron type alternator Electronic type automatic voltage regulator (AVR) Self Cooled



- 1. Steel Structures
- 2. Emergency stop bush button
- 3. Control panel o be place both right and front
- 4. Corrosion resistant locks and hinges
- 5. Sound proof foam material

Introduction

Sound proof authenticated and Weather insulated Enclosures for generating sets from Kaplan, meet event the sound requirements and provide optimum protection from inclement weather and development by our specialist acoustic engineers. Our modular designed sound insulated canopies provide ease of access for servicing and general maintenance and interchangeable components permitting on-site repair. Enclosures are designed to optimize genset cooling performance, providing you with confidence that genset ratings and ambient capability.

Standard Specifications

- 1. Compact footprint, low profile design.
- 2. Exhaust system inside canopy
- 3. Large doors on each side
- 4. Body made from steel components treated with polyester powder coating
- 5. Lifting points on the base frame
- 6. Kaplan makes its generating sets' noise level tests in accordance with directive 2000/14/EC validation of the noise level

Width	mm	2200
vvidtii	mm	2200
Length	mm	5150
Height	mm	3420
Standard Fuel Tank	L	1750-2000

WARNING

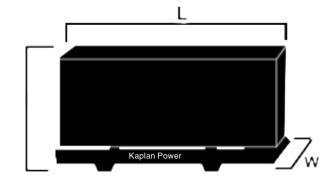
Manufacturer reserves the right to make changes in model, technical specifications, color, equipment and accessories without prior notice.

www.kaplanpower.com | +90(850)2550307

Dimensions With Canopy

Dimensions & Weight

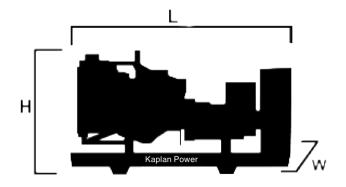
Length (L)	mm	5150
Height (H)	Mm	2200
Width (W)	Mm	3420
Net Weight	Kg	7890
Standard Fuel Tank	L	1750-2000



Dimensions Without Canopy

Dimensions & Weight

Length (L)	mm	4900
Height (H)	Mm	2200
Width (W)	Mm	2580
Net Weight	Kg	6410
Standard Fuel Tank	L	1750-2000



Control Panel Features



- Diesel and gas genset support
- 400Hz operation support
- 400 event logs, full snapshot
- All parameters front panel editable
- 3 level configuration password
- 128x64 graphical LCD display
- Downloadable language
- Waveform display of V & I
- Harmonic analysis of V & I
- Synchroscope & check synch
- Allows closed transfers
- 16Amp MCB & GCB outputs
- 8 configurable digital outputs
- Outputs expandable to 40
- 4 configurable analog inputs
- Both CANBUS-J1939 & MPU
- 3 configurable service alarms
- Multiple nominal conditions
- Multiple automatic exerciser

- Weekly operation schedule
- Dual mutual standby with equal aging of gensets
- Manual "speed fine adjust" on selected ECUs
- Automatic fuel pump control
- Disable protections feature
- Excess power protection
- Reverse power protection
- Overload IDMT protection
- Load shedding, dummy load
- Multiple load management
- Current unbalance protection
- Voltage unbalance protection
- Fuel filling & fuel theft alarms
- Fuel lilling & luel thert alains
- Battery back-up real time clock
- Idle speed control
- Battery charge run enabled
- Combat mode support

- Contactor & MCB drive
- 4 quadrant power counters
- Mains power counters
- Fuel filling counter
- Fuel consumption counter
- Modem & Ethernet diagnostics
- Configurable through USB,RS-485, Ethernet and GPRS
- Free configuration program
- Allows SMS controls
- Ready for central monitoring Ethernet and GPRS
- Mobile genset support
- Automatic GSM geo-location
- GPS connectivity (USB & RS232)
- Dynamic DNS support
- Easy USB firmware upgrade
- IP65 rating with standard gaske



Model: KPS1100 | Engine: JSD886TAD | Controller: D300


Optional Features & Accessories

Double Wall Fuel Tank

- Fiberglass Cladding
- Metric Rod

Additional Devices

- Device for detecting fuel leaks
- Fuel level detection (OCIO)
- Fuel level detection (OCIO) with Controller for PC





Head office

Şerifali Mahallesi, Kutup sk No:11 34775 Ümraniye/İstanbul Turkey

Pakistan Office

Office No. 306, 3rd floor, Arooj Arcade F-10 Markaz, Islamabad - Pakistan