



Model: KPB 1100 | Engine: 12M26G1100/5E2 | Controller: D300









Standby Ratings [ESP]

Thee Phase Rating, 50HZ, PF 0.8, Noise Level 75. dBA

Voltage	KVa	KW
400/230	1100.00	880.00







Standard Features

4 Stroke, 1500 RPM, water cooled heavy duty diesel engine Protection system on Manuel run

Flexible oil pipes and oil draining valve

Pre-heater

Lubrication oil and anti-freeze

Batteries and cables

Electrostatic paint coated, steel, welded chassis

Fuel tank housed in the chassis

Industrial type silencer

Electronic battery charger

Electrical wiring diagram

User manual and operating manual

Automatic working time 10 second

Optional Equipment

Engine

Remote Radiator Cooling

Oil heater

Fuel-Water Separator Filter

Alternator

Main line circuit breaker

Anti-Condensation Heater

Over sized alternator

Control System

Remote communication with modem Alarm output relays/ Charge Ammeter Automatic synchronizing

Others Accessories [Optional]

Automatic transfer switch

Remote control and monitoring

Alarm system for fuel level

Trailer

1 Phase - 3 Phase switch plugs

1500/3000 hours maintenance kit

Tool kit for maintenance

Inlet and outlet acoustic baffles

Inlet and outlet motorized louvers

Main Fuel Tank

Supplied with oil and coolant - 30 °C

Stand By
Power

Supplying of emergency electrical power at variable load, in the event of normal utility power failure. This rating is maximum power, no overload capability is available.

Prime Power Supplying of electrical power at variable load for an unlimited number of hours in the event of normal utility power failure. 10% over load capability is available.



Diesel Engine Specifications

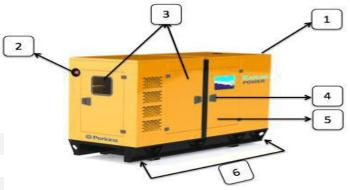
Manufacturer	BAUDOUIN
Model	12M26G1100/5E2
No. of Cylinders & Build	12 Cylinder, In Line
Aspiration and Cooling	TURBO CHARGED
Maximum Standby Power	892 Kw
Total Displacement	31.8 L
Bore & Stroke	150x150mm
Compression Ratio	15:7:1
Rated Speed [RPM]	1500 rpm
Governor	Electronic
Oil Capacity	153 L
Coolant Capacity	143 L
Start System	24 V D.c.
Fuel Consumption	100% Load
L/H	205

Replaceable cylinder jacket
Dry type replaceable oil filter
Heat-resistant radiator for 50 °C

Alternator Specifications

Make	KAPLAN POWER
Model	KPA 1100
Short Circuit Current	> 300%
Frequency	50 Hz
Power	1100 kVa
Design	Brushless, 4 Poles
Phase	3P V
Voltage	400/230 V
Current	1548 A
Insulation Class	Н
Stator	2/3 steps
Rotor	Single Bearing System
Excitation System	Electronic AVR
Stationary Voltage Regulation	1% (+/-)
Connection Type	Star

4 Poles, Self-Excitation, Brushless, Synchro type alternator Electronic type automatic voltage regulator (AVR) Self Cooled



- 1. Steel Structures
- 2. Emergency stop bush button
- 3. Control panel o be place both right and front
- 4. Corrosion resistant locks and hinges
- 5. Sound proof foam material

Introduction

Sound proof authenticated and Weather insulated Enclosures for generating sets from Kaplan, meet event the sound requirements and provide optimum protection from inclement weather and development by our specialist acoustic engineers. Our modular designed sound insulated canopies provide ease of access for servicing and general maintenance and interchangeable components permitting on-site repair. Enclosures are designed to optimize genset cooling performance, providing you with confidence that genset ratings and ambient capability.

Standard Specifications

- 1. Compact footprint, low profile design.
- 2. Exhaust system inside canopy
- 3. Large doors on each side
- 4. Body made from steel components treated with polyester powder coating
- 5. Lifting points on the base frame
- 6. Cooling fan and battery charging alternator fully guarded
- 7. Kaplan makes its generating sets' noise level tests in accordance with directive 2000/14/EC validation of the noise level

Width	mm	2300	
Length	mm	6000	
Height	mm	2000	
Standard Fuel Tank	L	900	

WARNING

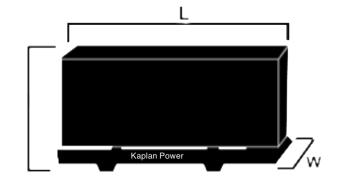
Manufacturer reserves the right to make changes in model, technical specifications, color, equipment and accessories without prior notice.

www.kaplanpower.com | +90(850)2550307

Dimensions With Canopy

Dimensions & Weight

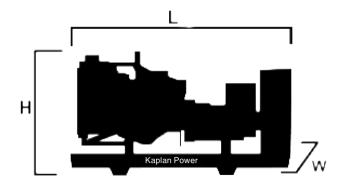
Length (L)	mm	6000
Height (H)	Mm	2750
Width (W)	Mm	2300
Net Weight	Kg	10720
Standard Fuel Tank	L	900



Dimensions Without Canopy

Dimensions & Weight

Length (L)	mm	5000	
Height (H)	Mm	2210	
Width (W)	Mm	2330	
Net Weight	Kg	8570	
Standard Fuel Tank	L	900	



Control Panel Features



- Diesel and gas genset support
- 400Hz operation support
- 400 event logs, full snapshot
- All parameters front panel editable
- 3 level configuration password
- 128x64 graphical LCD display
- Downloadable language
- Waveform display of V & I
- Harmonic analysis of V & I
- Synchroscope & check synch
- Allows closed transfers
- 16Amp MCB & GCB outputs
- 8 configurable digital outputs
- Outputs expandable to 40
- 4 configurable analog inputs
- Both CANBUS-J1939 & MPU
- 3 configurable service alarms
- Multiple nominal conditions
- Multiple automatic exerciser

- Weekly operation schedule
- Dual mutual standby with equal aging of gensets
- Manual "speed fine adjust" on selected ECUs
- Automatic fuel pump control
- Disable protections feature
- Excess power protection
- Reverse power protection
- Overload IDMT protection
- Load shedding, dummy load
- Multiple load management
- Current unbalance protection
- Voltage unbalance protection
- Fuel filling & fuel theft alarms
- Battery back-up real time clock
- Idle speed control
- Battery charge run enabled
- Combat mode support

- Contactor & MCB drive
- 4 quadrant power counters
- Mains power counters
- Fuel filling counter
- Fuel consumption counter
- Modem & Ethernet diagnostics
- Configurable through USB,RS-485, Ethernet and GPRS
- Free configuration program
- Allows SMS controls
- Ready for central monitoring Ethernet and GPRS
- Mobile genset support
- Automatic GSM geo-location
- GPS connectivity (USB & RS232)
- Dynamic DNS support
- Easy USB firmware upgrade
- IP65 rating with standard gaske